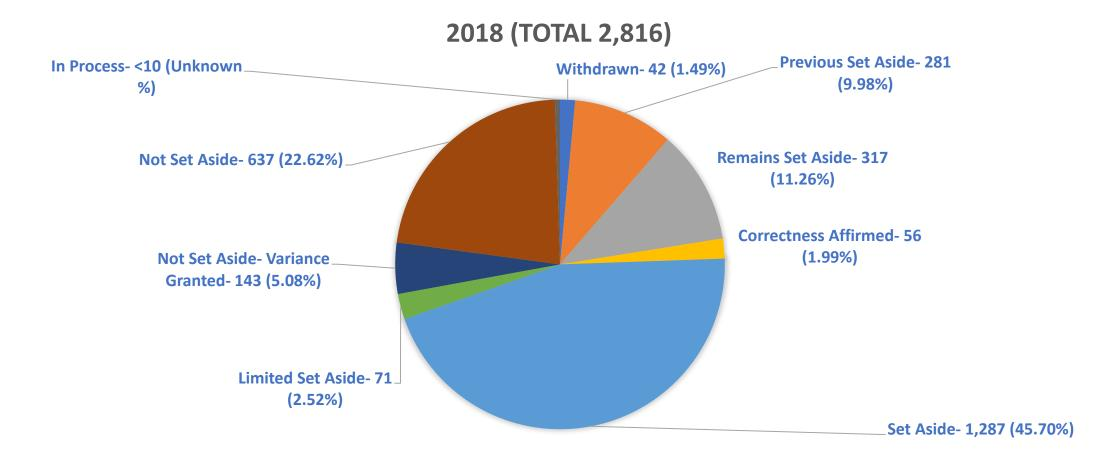
# Top 10 successful and unsuccessful set-aside applications in 2018 and 2019, by crime

Data from addendum to 4<sup>th</sup> DHS dataset

#### 2018: Reconsideration Request Results

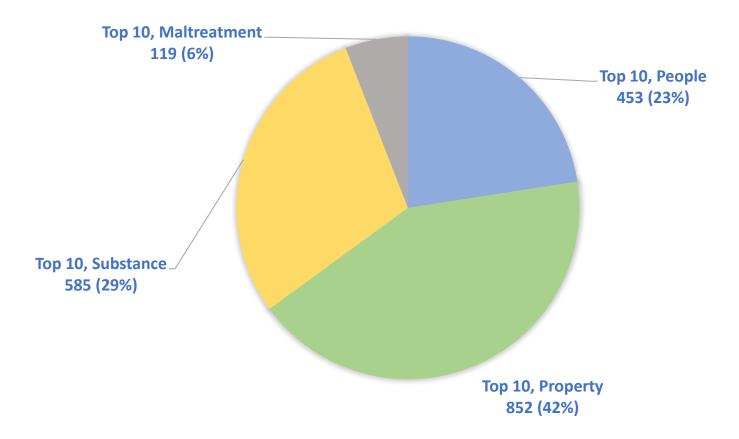


# 2018: Top 10 Reconsideration Requests by Disqualifying Crime

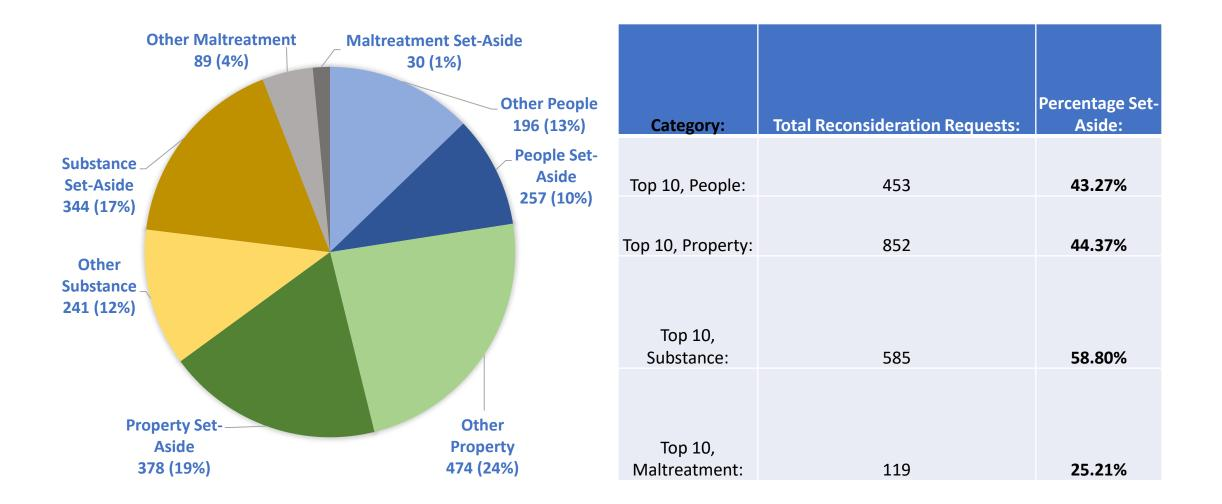
Crime/Conduct	Total Reconsideration Requests	Set Aside	Percentage Set Aside	Not Set Aside	Percentage Not Set Aside
609.52 - THEFT	716	317	44.27%	186	25.98%
609.2242 - DOMESTIC ASSAULT	365	160	43.84%	68	18.63%
152.025 - CONTROLLED SUBSTANCE CRIME IN THE 5TH DEGREE	323	189	58.51%	94	29.10%
626.556 - SERIOUS MALTREATMENT - MINOR	119	30	25.21%	18	15.13%
152.023 - CONTROLLED SUBSTANCE CRIME IN THE 3RD DEGREE	100	56	56.00%	20	20.00%
152.021 - CONTROLLED SUBSTANCE CRIME IN THE 1ST DEGREE	93	58	62.37%	12	12.90%
609.224 - ASSAULT IN THE 5TH DEGREE	88	36	40.91%	29	32.95%
169A.20 - FELONY DRIVING WHILE IMPARED	69	41	59.42%	<10	Unknown
609.535 - ISSUANCE OF DISHONORED CHECKS	68	32	47.06%	0	0.00%
609.631 - CHECK FORGERY; OFFERING A FORGED CHECK	68	29	42.65%	14	20.59%

#### 2018: Top 10, by Category

TOTAL TOP 10 = 2,009 = 71% OF 2018 TOTAL



## 2018: Top 10, by Category and Outcome



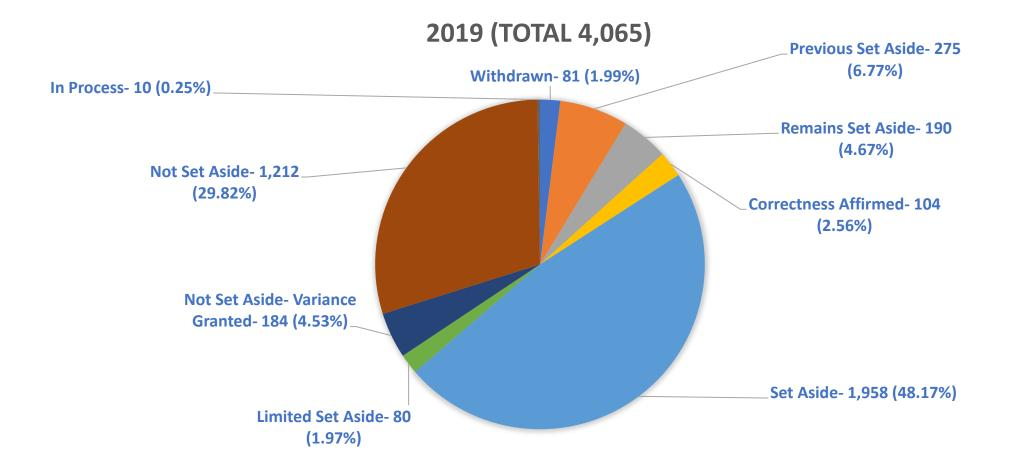
## 2018: Top 10 Reconsideration Requests by Percentage Set Aside

Crime/Conduct	Total Reconsideration Requests	Set Aside	Percentage Set Aside	Not Set Aside	Percentage Not Set Aside
609.582 - BURGLARY	58	41	70.69%	0	0.00%
152.022 - CONTROLLED SUBSTANCE CRIME IN THE 2ND DEGREE	58	40	68.97%	<10	Unknown
609.2231 - ASSAULT IN THE 4TH DEGREE (VULNERABLE ADULTS, PEACE OFFICERS, TRANSIT DRIVERS, ETC)		20	62.50%	<10	Unknown
152.021 - CONTROLLED SUBSTANCE CRIME IN THE 1ST DEGREE	93	58	62.37%	12	12.90%
169A.20 - FELONY DRIVING WHILE IMPARED	69	41	59.42%	<10	Unknown
152.025 - CONTROLLED SUBSTANCE CRIME IN THE 5TH DEGREE	323	189	58.51%	94	29.10%
152.023 - CONTROLLED SUBSTANCE CRIME IN THE 3RD DEGREE	100	56	56.00%	20	20.00%
256.98 - WRONGFULLY OBTAINING ASSISTANCE (WOA)	61	33	54.10%	<10	Unknown
152.024 - CONTROLLED SUBSTANCE CRIME IN THE 4TH DEGREE	21	11	52.38%	<10	Unknown
609.821 - FINANCIAL TRANSACTION CARD FRAUD	41	21	51.22%	11	26.83%

## 2018: Top 10 Reconsideration Requests by Percentage Not Set Aside

	Total Reconsideration				
Crime/Conduct	Requests	Set Aside	Percentage Set Aside	Not Set Aside	Percentage Not Set Aside
626.557 - RECURRING MALTREATMENT - VULNERABLE ADULT	37	<10	Unknown	24	64.86%
518B.01 - DOMESTIC ABUSE ACT.	36	12	33.33%	13	36.11%
626.556 - RECURRING MALTREATMENT - MINOR	51	26	50.98%	18	35.29%
609.224 - ASSAULT IN THE 5TH DEGREE	88	36	40.91%	29	32.95%
152.025 - CONTROLLED SUBSTANCE CRIME IN THE 5TH DEGREE	323	189	58.51%	94	29.10%
609.821 - FINANCIAL TRANSACTION CARD FRAUD	41	21	51.22%	11	26.83%
609.52 - THEFT	716	317	44.27%	186	25.98%
609.631 - CHECK FORGERY; OFFERING A FORGED CHECK	68	29	42.65%	14	20.59%
152.023 - CONTROLLED SUBSTANCE CRIME IN THE 3RD DEGREE	100	56	56.00%	20	20.00%
609.2242 - DOMESTIC ASSAULT	365	160	43.84%	68	18.63%

### 2019: Reconsideration Request Results

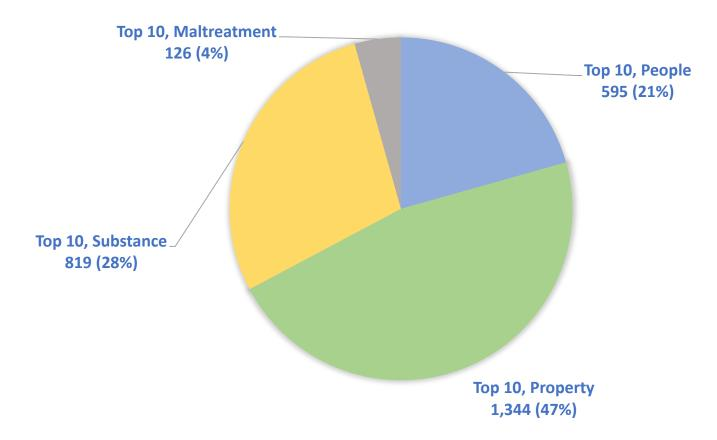


# 2019: Top 10 Reconsideration Requests by Disqualifying Crime

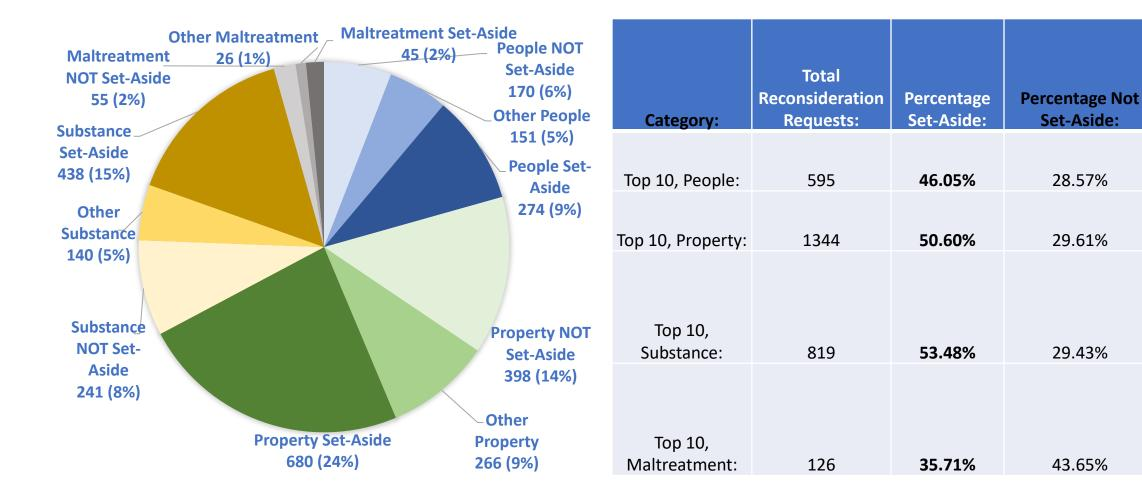
Year/Crime or Conduct	Total Reconsideration Requests	Set Aside	Percentage Set Aside	Not Set Aside	Percentage Not Set Aside
	1001	540			
609.52 - THEFT	1081	519	48.01%	369	34.14%
152.025 - CONTROLLED SUBSTANCE CRIME IN THE 5TH DEGREE	489	234	47.85%	175	35.79%
609.2242 - DOMESTIC ASSAULT	402	197	49.00%	102	25.37%
609.535 - ISSUANCE OF DISHONORED CHECKS	145	100	68.97%	0	0.00%
152.023 - CONTROLLED SUBSTANCE CRIME IN THE 3RD DEGREE	130	89	68.46%	24	18.46%
609.224 - ASSAULT IN THE 5TH DEGREE	193	77	39.90%	68	35.23%
256.98 - WRONGFULLY OBTAINING ASSISTANCE (WOA)	118	61	51.69%	29	24.58%
169A.20 - FELONY DRIVING WHILE IMPARED	94	59	62.77%	20	21.28%
152.021 - CONTROLLED SUBSTANCE CRIME IN THE 1ST DEGREE	106	56	52.83%	22	20.75%
626.556 - SERIOUS MALTREATMENT - MINOR	126	45	35.71%	55	43.65%

#### 2019: Top 10, by Category

TOTAL TOP 10 = 2,884 = 71% OF 2019 TOTAL



## 2019: Top 10, by Category and Outcome



## 2019: Top 10 Reconsideration Requests by Percentage Set Aside

Year/Crime or Conduct	Total Reconsideration Requests	Set Aside	Percentage Set Aside	Not Sot Acido	Dercontage Not Set Aside
	nequesis	Set Aside	Percentage Set Aside	NOT SET ASIGE	Percentage Not Set Aside
609.24 - SIMPLE ROBBERY	20	14	70.00%	<10	Unknown
609.535 - ISSUANCE OF DISHONORED CHECKS	145	100	68.97%	0	0.00%
152.023 - CONTROLLED SUBSTANCE CRIME IN THE 3RD DEGREE	130	89	68.46%	24	18.46%
609.53 - RECEIVING STOLEN PROPERTY	49	33	67.35%	<10	Unknown
609.223 - ASSAULT IN THE 3RD DEGREE	39	25	64.10%	<10	Unknown
169A.20 - FELONY DRIVING WHILE IMPARED	94	59	62.77%	20	21.28%
152.024 - CONTROLLED SUBSTANCE CRIME IN THE 4TH DEGREE	39	24	61.54%	<10	Unknown
609.631 - CHECK FORGERY; OFFERING A FORGED CHECK	56	34	60.71%	<10	Unknown
609.582 - BURGLARY		42	57.53%	18	24.66%
152.022 - CONTROLLED SUBSTANCE CRIME IN THE 2ND DEGREE	72	41	56.94%	18	25.00%

# 2019: Top 10 Reconsideration Requests by Percentage Not Set Aside

	Total Reconsideration				Devee to co Not Cot Aside
Year/Crime or Conduct	Requests	Set Aside	Percentage Set Aside	Not Set Aside	Percentage Not Set Aside
626.557 - RECURRING MALTREATMENT - VULNERABLE ADULT	62	<10	Unknown	49	79.03%
626.556 - SERIOUS AND RECURRING MALTREATMENT - MINOR	44	<10	Unknown	28	63.64%
626.557 - SERIOUS MALTREATMENT - VULNERABLE ADULT	37	<10	Unknown	22	59.46%
626.556 - SERIOUS MALTREATMENT - MINOR	126	45	35.71%	55	43.65%
609.2231 - ASSAULT IN THE 4TH DEGREE (VULNERABLE ADULTS, PEACE OFFICERS, TRANSIT DRIVERS, ETC)		14	41.18%	14	41.18%
626.556 - RECURRING MALTREATMENT - MINOR	49	25	51.02%	18	36.73%
609.821 - FINANCIAL TRANSACTION CARD FRAUD	82	36	43.90%	30	36.59%
152.025 - CONTROLLED SUBSTANCE CRIME IN THE 5TH DEGREE	489	234	47.85%	175	35.79%
609.224 - ASSAULT IN THE 5TH DEGREE	193	77	39.90%	68	35.23%
609.52 - THEFT	1081	519	48.01%	369	34.14%